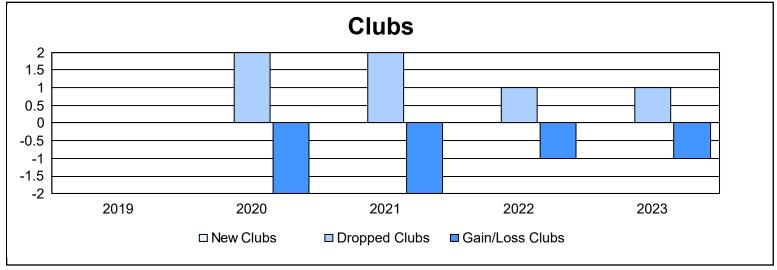
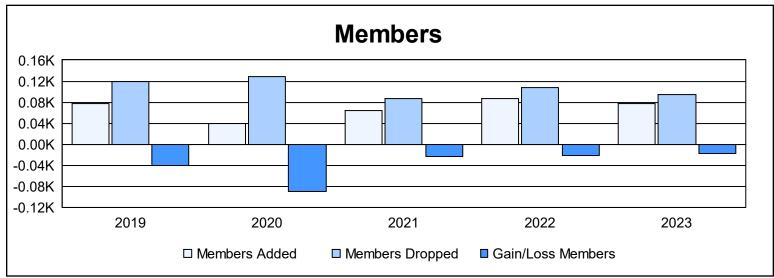
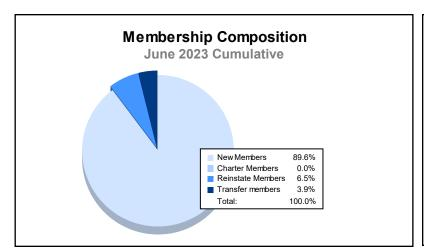
District 11 E2

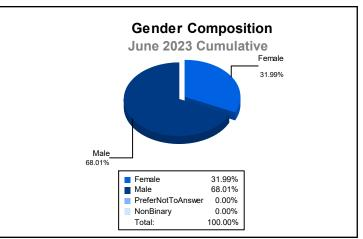
As of June 2023 Cumulative

Year	New Clubs	Dropped Clubs	Gain/ Loss Clubs	New Members	Charter Members	Reinstate Members	Transfer Members	Total Member Added	Total Members Dropped	Gain/ Loss Members
2018-2019	0	0	0	69	1	2	6	78	119	-41
2019-2020	0	2	-2	34	1	3	1	39	129	-90
2020-2021	0	2	-2	48	0	10	6	64	87	-23
2021-2022	0	1	-1	80	0	7	0	87	108	-21
2022-2023	0	1	-1	69	0	5	3	77	94	-17
Average	0	1	-1	60	0	5	3	69	107	-38









MBR0065 Page 2 of 2 5/10/2024 0:27:45PM